GOVERNMENT OF MANIPUR PUBLIC HEALTH ENGINEERING DEPARTMENT

No.: CE/PHE/3-94/NDB/2019/ 4051

Imphal, 4th February, 2020

MINUTES OF THE PRE-BID MEETING FOR MANIPUR WATER SUPPLY PROJECT UNDER NDB HELD ON 10-01-2020 IN THE OFFICE CHAMBER OF CHIEF ENGINEER, PHED, MANIPUR (This is issued as per Sectt.-PHE letter No. 8/23/2019-PHE dated 4th Feb, 2020)

Ref: NIT No. CE/PHE/3-94/NDB(W)/P-I/2019/2740, dated: 26/12/2019

The pre-bid meeting chaired by Commissioner PHE along with Chief Engineer, PHED and assisted by Superintending Engineer, Urban Circle and Executive Engineer, WSM-II, PHED, Manipur was participated by the following firms (attendance sheet annexed) listed below for Manipur Water Supply Project IWS P-I(W), IWS-PII(W) & IWS-PIII(W): -

- 1. Eco Protection Engineers Pvt. Ltd, Chennai-600101
- 2. WPIL Limited, Kolkata-700046
- 3. M/s East India Udhyog Ltd.
- 4. M/s Keystone Infra Pvt. Ltd, Hyderbad-500034
- 5. M/s SPML Infra Ltd, Kolkata-700016

Also, following firms have submitted their queries through email: -

- 1. Larsen and Toubro Limited, Chennai-600089
- 2. Vishnu Prakash R Punglia Ltd, Mumbai-400064
- 3. Saraswati Technical Services Pvt. Ltd, Jaipur-302015
- 4. Rean Watertech Pvt. Ltd, Kolkata-700156
- 5. Srinivas Infrastructure Pvt. Ltd, Hyderbad-16

Key observations and clarification thereof; -

SI. No.	Referen ce	Description as Per tender / IFB	Queries / Clarification of the bidder	Remarks of PHED
	Section No.	SECTION II Instructions to Bidders (ITB);	Request you to accept the Consortium/Joint bids for this tender.	Clarified as:- No change in NIT
1.	Page No. Para No / Clause No.	Page No. 5 A4. Eligible Bidders; A 4.1 A Bidder may be a reputed firm / contractor, registered in Central/State Government / Semi Government works in appropriate class upto the date of issue of this procurement/NIT and from any of the member countries of NDB. No Consortium/Joint bids shall be accepted.	Kindly consider.	

2.	Section No. Page No. Para No / Clause No.	SECTION III, Evaluation and Qualification Criteria; Page No. 11. Sl. No.2: The bidder should fulfil the following experience criteria: i) Basic and detailed engineering including procurement, construction of minimum one Conventional Water Treatment Plant with capacity of 45 MLD or higher in PHED or similar organization in the member countries of NDB during the last 5 years (from FY2014-15 to FY2018-19)	The tender scope consists no Water Treatment Plant (WTP) in this package, however intake works only to be constructed. Hence, intake works of equivalent capacity i.e, 11.44 MLD shall be considered to meet the prequalification criteria. Kindly confirm.	Clarified as:- The project area covers by total installed capacity of 169.60 MLD. Hence, the PQ of having experience of 45 MLD or higher was fixed considering about 30% of the total capacity. Therefore, No change in NIT.
	Page No. Para No / Clause No.	SECTION III, Evaluation and Qualification Criteria; Page No. 11. iii) Providing, laying, jointing, testing & commissioning of ductile iron (DI) pipe of 100 mm diameter & above for a length of minimum 70 KM in a single project during the last 5 years (from FY2014-15 to FY2018-19)	We request you to consider the experience of 70 KM in aggregate quantity completed in 2 projects instead of single project.	Clarified as:- No change in NIT as this criteria has been decided based on 30% of total length of pipeline laying required in each package.
3.	Section No. III	Providing, laying, jointing, testing & commissioning of 100 mm diameter & above for a length of minimum 70 Km in a single project during the last 5 years (from 2014-15 to FY 2018-19)	Request to consider any type of pipe laying experience and only laying, jointing, testing and commissioning, as in most of the contracts, providing the required pipes is in the scope of the Employer like this contract. Due to length of pipe lines are more in water supply distribution projects, the laying works are to be executed with more manpower due to small dia pipe and is feasible to execute the laying works on sub-contract for	Clarified as:- Experience in laying, jointing, testing & commissioning independent of providing will also be considered.

			completion of works in time.	
			Hence, we request to consider the Laying works experience executed as Sub-contractor also in Technical Criteria.	
4.	Appendi x-9 Scope of work Page No 24 Item No 1	Laying of DI Distribution Pipes (K-7class)conforming toIS12288:2002 specifications including excavation, sand bedding, jointing, backfilling, transporting and necessary road restoration works including providing and laying of DI fittings(specials)/C I fittings(specials)mechanical type and suitable DI valves as per relevant IS Code and providing and fixing of Pre- paid Water Meters BIS/IS certified magnetic type class-B confirming to IS:779orIS:2373standardswithla test amendments with two connectors (appropriate according to size)on both supply side and delivery(consumer)side (29532Nos) &Bulk meter(26 Nos)including all necessary materials, testing, design, drawing and construction of pipe crossing steel truss bridges across rivers, nallah, etc. and chambers for Air Valve, Scour Valve and Sluice Valve including testing of pipe joints, fittings, valves, and disinfection of all pipes, trial run and commissioning, etc. complete. (Necessary pipes shall be supplied by the dept. and Contractor will arrange the necessary items/ equipments/ water etc. required for hydraulic testing)	1. Providing and fixing of 29352 water meter and 26 Nos Bulk meters repeated again in Item No I & J. Please clarify. 2. Since the design of Rising main & Distribution Network are not in the scope of contractor, to estimate the quantity of valves, valve chambers and pipe crossing bridges etc for various sizes of pipes, scope of work or drawing are required. 3. Please confirm the Material of construction for Valve chamber (Brickwork or RCC). 4. Since, the cost of road restoration will vary for different sizes of pipelines (150mm to 600mm) and different types of road (Bituminous road, CC road, RCC road, Earthen road), Tentative lengths of different roads with respect to various pipe sizes are required for proper estimation.	Clarified as:- 1. Sl.No. 1 describes the general specifications/scope of work but particulars for rate quotation is to be made in Item No. I & J only. 2. For assessing the requirement of specials site visit has been arranged besides sharing of typical site plan. Also shared as Annexure-V 3. R.C.C chamber have to be provided. 4. Bituminous finish for the cut portion has to be maintained.
			The same clarifications are sought for Item No 2 & 3.	
5.	Appendi x-9	Distribution Network at WSZ- 21 Porompat Zone	Since the unit for the item is per job,	Clarified as 1.Mode of billing and
		100mm dia 12053.00 m		payment will be as per

	Scope of work Page No 24 Item No 1 (A to H)	150mm dia 24708.00 m 200mm dia 8799.00 m 250mm dia 2082.00 m 300mm dia 1156.00 m 350mm dia 1118.00 m 400mm dia 820.00 m 450mm dia 1735.00 m 500mm dia 197.00 m 600mm dia 1364.00 m Total - 54032.00 m	1. What will be the mode of measurement for R.A Bills? 2. What will be the breakup for laying of Various sizes of pipes? 3. What will be the breakup for various works like laying, valve chambers, road restoration, DI fitting and valves etc. 4. If the quantities of pipes getting varying, how the deviation will be arrived?	Clause 6.1 of G.C.C of NIT and for query 2&3 as per the payment schedule finalized at the time of agreement signing (percentage wise) 4. As per NITs only scope of work will be taken-up and no additional work will be taken.
6.	Appendi x-9 Scope of work Page No 24 Item No 1 (I)	Providing and fixing 15 mm dia. Pre-paidWater Meter BIS/IS certified magnetic type class-B confirming to IS:779 or IS:2373 standards with latest amendments with two connectors (appropriate according to size) on both supply side and delivery(consumer) side with necessary accessories including GI pipes of required length, excavation and re-filling, cutting, threading the pipe and testing etc complete 29532	This item is meant for Providing house connection. To execute this item, Service saddles (optional), Brass ferrule, Stop cock, meter box (optional) etc., are required. Kindly clarify the scope of work. If the quantities are varying, how the deviation	Pre-paid water meters (along with necessary accessories) have to be provided inside the boundary wall of the consumers. Quantities shown in NIT
7.	Appendi x-9 Scope of work Page No 24 Item No 4 (i)	Construction of Intake Works: (i) Design, Drawing, construction, Testing and Commissioning of Intake Works of 8.17 MLD, mechanical &electrical works including connecting walkway cum pipe carrying bridge from Intake well to river bund. Supply and installation of Vertical Turbine raw water pumps (Worthington/Mather Platt/Kirloskar make) with motors (2working and 1 standby) i/c manually operated travelling crane with girder for lifting the pumps for Irilbung (WTP) at Iril River.	will be arrived? For the realistic estimation the following inputs are required. 1. River flow data & Geotechnical investigation report of the site. 2. Length of approach bridge required. 3. Pump Capacity, head, length of transmission main, hours of operation are required.	are fixed. Clarified as:- High Flood Level, River Bed Level & Normal Water Level data is shared as Annexure-II

8.	Appendi x-9 Scope of work Page No 24 Item No 6 (ii)	Construction of Overhead Tank And Emergency Reservoir: (ii) Design, Drawing, Construction, Testing and Trial run of Overhead Tank-15 meter staging height of 0.80 ML capacity including suitable pile foundation with ancillary units etc. complete including RCC Clear Water Pumping Station at Nepra Menjor, supplying & installation of Pump sets (Jyoti/Mather Platt/ Kirloskar make) capable of filling 0.80 ML in one and half hours with motors (two working & one standby)i/c manually operated travelling crane with girder for lifting the pumps with ancillary units, complete	Typical drawing of OHT may be provided. Geo-technical investigation report may be provided for proper estimation.	Clarified as:- Soil Bearing Capacity details is shared as Annexure-I
9.	Section-vi Page - 43, Clause 6 PAYMEN TS TO THE CONTRA CTOR	Mode of Billings and Payment as per the priority / Financial norms of the State Financial Department. The Employer shall cause the payment of the Contractor promptly after receive of the bill by the Employer on the basis of the measured works actually completed and verified by the Employer and the PM&SC on quarterly basis as per availability of Check Drawal Authority/Money as per the rules and regulations under government of Manipur. Payments shall be adjusted for deductions for advance payments (if any), retention, other recoveries in terms of contract & taxes to be deducted at source [TDS] as per applicable law.	For the better implementation of the project, Timely payment should be assured. And also, bill cycle shall be monthly. Percentage of Retention if any and details other recoveries shall be provided.	Mode of billing and payment will be as per Clause 6.1 of G.C.C of NIT on quarterly basis. Performance guarantee bond(5% of accepted contract amount) will be retained for whole duration of project plus 6 months as per NIT clause H.1 of Section-III.
10.	IFB page 1	2 years after the date of issue of work order with O&M of 5 year after commission.	Considering the difficulties in & locality, we request you to increase the completion period for 3 years. In other states for this volume of project, 3 years are given.	Clarified as:- No change in completion period for works.

11.	Section 10 Page 10	Extension of Time and Compensation for Delay. Penalty for delay as per Clause 2 (i) of CPWD-FORM-8 will be imposed and incentive for early completion will be considered as per the decision of Government in later stage. The clause 2 (i) of CPWD-FORM-8 is as follows "Compensation for delay of work: @ 1.5 % per month of delay to be computed on per day basis. Provided always that the total amount of compensation for delay to be paid under this condition shall not exceed 10 % of the tendered value of work or of the tendered value of the item or group of items of work for	Considering the difficulties in the execution & locality, Compensation for delay of the work may be @ 0.5% per month and maximum may be kept as 5%.	Clarified as:- No change in quoted clause.
	Cochien	which a separate period of completion is originally given.		Clarified
12.	Section- III Page-13	Performance Security Contractor shall be required to submit Bank Guarantee from any Scheduled Commercial Bank for an amount equal to 5% of the accepted contract cost towards Performance Security.	Performance BG may be relaxed to 2% to increase the cash flow.	Clarified as:- No relaxation.
13	Section No. IFB Page No. 2 Para No/ Clause No. 8	"If the office happens to be closed on the last date of submission of Bid Security & Tender Fee in hard copy as specified, the same will be received on the next working day at the Office mentioned above"	We understand that hardcopy submission for the original Bid security and Tender fee is only required. Kindly confirm.	Clarified as:- Hard copies of only Bid security and tender fees are required.
	Section No. IFB & Section 1	"The original copies of the Bid security and Tender Fee to be submitted in seal cover to the	As per the referred clause, the last day for online submission is 10.02.2020	Amended as:- "The original copies of the Bid security and
	Page No. 2 & 4	Office of the Chief Engineer, PHED, Government of Manipur	till 11.00 hrs. We request you to allow the bidder to	Tender Fee to be submitted in seal cover to
14	Para No/ Clause No. 8 & g	on or before 14.00 hours of 07/02/2020" "Last Date & Time of uploading – 11:00 Hours of 10/02/2020"	submit the original Bid security and tender fee by 11.02.2020 (i.e. next day of online submission) before 11.00 hrs. Kindly confirm.	the Office of the Chief Engineer, PHED, Government of Manipur on or before 11.00 hours of 24/02/2020"

				"Last Date & Time of uploading – 11:00 Hours of 26/02/2020"
	Section No. Section VI	Payments shall be adjusted for deductions for advance payments (if any), retention,	your kind notice that mobilization advance has	Clarified as:- No mobilization advances will be provided for this
	Page No. 43	other recoveries in terms of contract & taxes to be deducted at source [TDS] as per applicable law.	been provided for various water supply projects that were envisaged across contracts in India. Hence,	work.
15	Para No/ Clause No. 6.1	аррисаыс іачч.	in order to facilitate better cash flow and smooth progress of project, we request you to provide us interest free mobilization advance of 10% of the contract value for the subject project. Kindly consider and confirm.	
	Section No. ITB	The defect liability period in respect of the entire structure as a whole or in parts of	From the referred clause, we understand that defect liability period of 6 months	Clarified as:- Defect liability period of 6 months is in concurrent
	Page No. 7 Para No/ Clause No.	individual components included in the contract shall be 6 months after successful completion of work in all	is concurrent with 5 years of O&M which shall commences after construction duration of 24	with 5 years of O&M which shall commences after construction duration of 24 months
16	A8 Page No.	respects and its testing & commissioning.	months (inclusive of 3 months trial run). Kindly confirm.	(inclusive of 3 months trial run)
	Para No/ Clause No.		COMMINI.	
	Page No. 10			
	Para No/ Clause No. E 1			
	Section No. PWD Form - 12	"the time allowed for any work exceeds one month, to complete one-fourth of the whole of the work before one-	liquidated damages / penalty levied for the slippage of one milestone	Clarified as:- Any penalty levied under the quoted clause as compensation will not be
17	Page No. 49	fourth of the whole time allowed under the contract has elapsed, one-half of the work, before one-half of such time	will be reimbursed if the progress is covered up in the subsequent milestones and the project in	reimbursed.
	Para No/ Clause No. 22	has elapsed; and three-fourths of the work before three-fourths of such time has elapsed. In the event of the contractor(s) failing to comply with this condition he/they shall be liable to pay as compensation an amount equal	completed within the	

		to one percent, or such smaller amount as the Superintending Engineer"		
	Section No. II	No escalation will be allowed. The price quoted should be firm	Considering the voluminous nature of work	Clarified as:- No escalation will be
	Page No. 5	during the validity of contract period	with huge quantum of civil structures and also due to extreme volatility of prices	allowed
18	Para No/ Clause No.		of various materials, labors, machineries we request you to consider the price escalation for the	
	A 3.1		contract period as being considered in contracts PAN India for projects for such duration.	
10	Section No. Section VI Page No. 43	"Cost escalation, affecting the Applicable Law, with respect to taxes and duties and idle period which increases or decreases or due to delay of works in any	We understand that the Contractor shall bear and pay all taxes, duties, levies and charges assessed on the Contractor by all	Clarified as:- The rates quoted as above are inclusive of labour cess, GST applicable, all taxes and
19	Para No/ Clause No. 5.2	case, the cost incurred by the Contractor in performing the works, occurred will not be accepted by the Employer, in any case."	municipal, state or national government authorities and Employer will reimburse the same at the time of payment. Kindly confirm.	duties complete. Hence, reimbursement does not arise.
	Section No. Section IV Page No.	"Construction Rate for key activities" is mentioned in the table	Kindly provide clarity for the Construction rate for key activities mentioned in the referred table.	Clarified as:- Means the unit rate at which the civil work has been executed.
20	21 Para No/ Clause No. Appendix 6			
	Section No. Section IV	"fine aggregate preferably from Kanhaighat/ Dhanshree Quarry"	We presume that the contractor is free to choose the place of purchase of	Clarified as:- Quality shall conform to IS 456:2000, IS
21	Page No. 33		basic materials.	4326:1976, IS 13920:2016, IS 383 and has to be approved by
	Para No/ Clause No. Note 3			the department as per the standard procedure.
22	Section No. Section IV	"Design data & drawings (.dwg AutoCAD file) to be submitted in soft as well as hard copy(4	We understand that the detailed design data & drawings shall be	Clarified as:- Detailed design and drawings shall be
	Page No. 33	copies each set)."	submitted during the construction phase and	submitted in soft as well

		,		,
	Para No/ Clause No. Note 6		tentative drawings shall be uploaded during online submission. Kindly confirm.	as hard copies before the construction phase.
23	Section No. III Page No. 13 Para No/ Clause No. H 1	"Performance Security The format of the Bank Guarantee(s) shall be got approved by the Contractor from the PHED, Manipur"	Kindly provide the Bank guarantee format for Performance Security.	Amended as:- The format of the Bank Guarantee is provided as Annexure- IV
	Section No. VI Page No. 44	Requirement of tribal community land for implementing the works (permanent/temporary), including any land for construction camps and laydown areas during implementation, the Contractor will take prior permission from	provide the required width of ROW and land along with all permission, clearances and free from all encumbrances including permissions for NH, SH & Railway Crossings,	Clarified as:- Will be as per NITs clause 9(e), 9(c) of Section No. VI
24	Para No/ Clause No. 9 (e) & 9 (c)	will take prior permission from the respective village development councils, to avoid any conflict Contractor will be responsible for obtaining statutory approvals/permits related to E&S aspects including labor aspects. PHED will support the Contractor, if required, for obtaining the necessary approvals	payment of necessary charges, depository fees, and crop compensation to all the authorities, private land owners. Kindly confirm.	
25	Section No. Section VI Page No. 47 Para No/ Clause No. 14	Alteration in Specifications and Design	We understand that any alterations, omissions, additions or substitutions proposed by the Engineer in charge or authority shall be paid at actuals.	Clarified as:- Will be as per clause no. 14 of PWD Form-12 included in Section VI of NIT.
26.	Section No. PWD Form – 12 Page No. 49 Para No/ Clause No. 21	"The Divisional Officer is to have full power to send workman upon the premises to execute fittings and other works not included in the contract for whose operations the contractor(s) is/are to afford every reasonable facility during ordinary working hours provided that such operations shall be carried on in such a	We understand that extra workmen deployed by the Authority for other works during contract period shall be the responsibility of the authority and any delay attributable shall not fall under the contractor.	Clarified as:- In such case, the department will manage in such a way no disturbance has been made to the contractors work.

		manner as not to impede the progress of the work"		
27	Section No. IFB Page No. 2 Para No/ Clause No. 8	Hardcopy submission of original bid security and tender fee	Kindly provide the address for hardcopy submission.	Clarified as:- O/o The Chief Engineer, PHED, Govt. of Manipur, Khuyathong, Imphal-795001
	Section No. Section VI	"The Employer shall cause the payment of the Contractor promptly after receive of the bill by the Employer on the basis of the measured works actually	payment shall be made on quarterly basis. While latter clause states that contractor shall be paid on	Clarified as:- Payment to the contractor will be bound by Clause 6.1 of General Conditions of Contract
	Page No. 43 & 52	completed and verified by the Employer and the PM&SC on quarterly basis as per availability of Check Drawal	monthly basis. Kindly clarify. Also, kindly specify the	included in Section-VI of NIT
28	Para No/ Clause No. 6.1 & 27	Authority/Money as per the rules and regulations under government of Manipur." "The contractor(s) shall be paid usually once a month commencing from thea sum of percent of the total value of work done since the last payment according to the certificate of the Divisional Officer."	minimum interim payment and payment pattern for which contractor can raise bills.	
	Section No. Section VI Page No. 52	"When the work shall be completed, the contractor(s) is/are to be entitled to receive all moneys due payable to him/them under or by virtue of the contract, except sum of	From the clause, we understand that retention money is applicable. Kindly provide the percentage and limit of retention.	Clarified as:- Performance guarantee bond(5% of contract amount) will be retained for whole duration of project plus 6 months
29	Para No/ Clause No. 27	value of the work done which will be retained for six months after the date of completion of the work and refunded to the contractor(s) only if no defect, shrinkage or other faults appear in the works."	Also, in order to facilitate better cash flow for the project, we request you to consider upfront Bank Guarantee in lieu of cash retention. Kindly confirm.	and refunded to the contractor(s) only if no defect, shrinkage or other faults appear in the works as per NIT clause H.1 of Section-III.
30	Section No. Page No.	Removal & Shifting of existing Utilities	We understand that during execution of work, cost involved in removal & shifting of utilities will be the responsibility of	Clarified as:- Cost incurred in Removal & Shifting of existing Utilities will not be reimbursed but care

	Para No/		contractor and will be reimbursed at actuals by	should be taken not to disturb other utilities in
	Clause No.		the department. Kindly confirm.	close co-ordination with other line departments.
	Section No.		Since the project is located in core urban area, with	Clarified as:- Cost incurred in Damages
	Page No.		thick population and it is likely that the utilities may be damaged without the	during Utility shifting will not be reimbursed but care should be taken not
31	Para No/ Clause No.	Damages during Utility Shifting	knowledge of the contractor. We presume that any cost involved in rectifying the damages will be paid to the contractor at actuals. Kindly confirm.	to disturb other utilities in close co-ordination with other line departments.
	Section No. APPENDIX -9	Necessary pipes shall be supplied by the dept. and	As the project doesn't encompass supply of pipes, we presume that any work related to pipe leakages,	Clarified as:- Due care must be taken while joining the pipes
32	Page No. 24	Contractor will arrange the necessary items/ equipment/ water etc. required for	maintenance and any other issues which is not attributable by the	otherwise contractor have to rectify the
	Para No/ Clause No. 1	water etc. required for hydraulic testing	contractor shall not fall under the contractor's obligation. Kindly confirm.	leakage from its own cost.
	Section No.		From the referred clause, Serial 2-10 the unit is	Amended as:- Serial 2-10 the unit is
33	Page No.	General	mentioned as 1 job but in the BOQ the same is	mentioned as "1 Nos." in the BOQ will be read as
	Para No/ Clause No.		mentioned as 1 Nos. Both are contradicting to each other. Kindly clarify.	1 Job"
	Section No.		Kindly provide us the key plan and scheme drawing	Clarified as:- Site visit has been
34	Page No.	General	of the proposed water supply scheme for better	provided for such issues. Also, Typical site plan
	Para No/ Clause No.		understanding of the project.	shared as Annexure-V.
	Section No.		Kindly provide us the coordinates for the following structures:	
	Page No.		 Intake structure Water treatment 	Clarified as:-
35	Para No/ Clause No.	General	plant 3. Service reservoir 4. Overhead tank 5. Emergency reservoir	Site Plan is shared as Annexure-V

36	Page No. Para No/ Clause No.	General	Kindly provide with the following details pertaining to proposed water supply scheme: 1. Villages/ habitations/zones 2. Population 3. Water demand	Clarified as:- 1. 27 Zones 2. 6.5 Lakh (appx) 3. 135 lpcd
37	Section No. Page No. Para No/ Clause No.	General	Kindly provide base year, intermediate year and ultimate year for designing the water supply scheme.	Clarified as: - Base year- 2019 Intermediate year and ultimate year for designing the Water Supply Scheme as per norms of CPHEEO manuals on Water Supply and Treatment std.
38	Section No. Page No. Para No/ Clause No.	General	Kindly provide the typical general arrangement drawings of intake, reservoir and pump house at water treatment plant, service reservoir, overhead tank and emergency reservoir.	Clarified as:- Typical Site Plan is annexed as Annexure-V
39	Section No. IV Page No. 24 Para No/ Clause No.	-	From the referred Price Bid in Appendix-9, we understand that no new WTP is proposed to be constructed under this project. Kindly confirm. Also, since construction of WTP is not in bidder's scope, we presume that the treated water from WTP shall be sufficient to cater the demand of the project area. Kindly confirm. Also, kindly provide the capacities and number of	Clarified as:- Package- I & III no new WTP is to be constructed but 1(one) new WTP to be constructed in P-II. Yes. Total of 19 WTPs in project area of total
			existing WTP to be utilized in this project.	installed capacity of 169.60 MLD.

	1			
	Section No.		Kindly provide us with the technical specifications for the following components:	Clarified as:-
	Page No.		1. Pumps (viz. Vertical Turbine Pumps, Horizontal Split case Pumps, Submersible Pumps	Refer respective Sl.No of Schedule of Quantities for details in NIT Appendix-9
40	Para No/ Clause No.	General	etc.) 2. Valves (viz. Sluice Valve, Butterfly Valve, Air Valve, Pressure Control Valve etc.) 3. Pipeline (viz. Ductile Iron, Mild Steel etc.) 4. Surge Protection Devices (viz. Air Cushion Valves, Zero Velocity Valves, Surge Tanks, Surge Vessels etc.)	All pipe fittings and valves etc. shall be conforming to BIS or ISO standards.
	Section No. IV	Laying of DI Distribution Pipes (K-7 class) conforming to IS 12288:2002 specifications including excavation, sand bedding, jointing, backfilling, transporting and necessary road restoration works including providing and laying	the price bid, we understand that supply of distribution pipes is not in bidder's scope of work. Kindly confirm. However, we understand	Clarified as:- Supply of pipe is not in bidder's scope as explained in NIT, Appendix-9, foot note Sl.No. 1.
41		of DI fittings (specials)/C I fittings(specials) mechanical type and suitable DI valves as	of Water Meters and Bulk water meters indicated in	Water meters and Bulk
41	Page No. 24	per relevant IS Code and providing and fixing of Pre-paid Water Meters BIS/IS certified magnetic type class-B confirming to IS:779 or IS:2373 standards with latest amendments with two connectors (appropriate	Price Bid is final and if there is any change in quantities and size of these components during detailed engineering, the same shall be payable in actuals. Kindly confirm.	meters indicated in the scope of work shall only be taken up.
		according to size) on both supply side and delivery(consumer) side (29532	Similarly, if the sizes and length of pipe changes,	Scope of work will be maintained.

	Para No/ Clause No. 1	Nos) & Bulk meter (26 Nos) including all necessary materials, testing, design, drawing and construction of pipe crossing steel truss bridges across rivers, nallah, etc. and chambers for Air Valve, Scour Valve and Sluice Valve including testing of pipe joints, fittings, valves, and disinfection of all pipes, trial run and commissioning, etc. complete. (Necessary pipes shall be supplied by the dept. and Contractor will arrange the necessary items/ equipment's/ water etc. required for hydraulic testing)	also change. We understand that the change in fitting quantity shall be payable as per	Pre-paid water meters (along with necessary accessories) have to be provided inside the boundary wall of the consumers and O&M for 5 years after that.
	Section No. IV Page No. 24	Laying of DI Distribution Pipes (K-7 class) conforming to IS 12288:2002 specifications including excavation, sand bedding, jointing, backfilling, transporting and necessary road restoration works including providing and laying of DI fittings (specials)/C I fittings(specials) mechanical type and suitable DI valves as per relevant IS Code and providing and fixing of Pre-paid Water Meters BIS/IS certified magnetic type class-B confirming to IS:779 or IS:2373	valve chambers are mentioned. For uniformity among the bidders, kindly provide typical General Arrangement drawings for the valve chambers viz. Sluice Valve Chamber,	Clarified as: - R.C.C valve chambers as per BIS standards have to be provided whenever necessary.
42	Para No/ Clause No. 1	standards with latest amendments with two connectors (appropriate according to size) on both supply side and delivery(consumer) side (29532 Nos) & Bulk meter (26 Nos) including all necessary materials, testing, design, drawing and construction of pipe crossing steel truss bridges across rivers, nallah, etc. and chambers for Air Valve, Scour Valve and Sluice Valve including testing of pipe joints, fittings, valves, and disinfection of all pipes, trial run and commissioning, etc. complete.		

		(Necessary pipes shall be supplied by the dept. and Contractor will arrange the necessary items/ equipment's/ water etc. required for hydraulic testing)		
	Section No. IV	Laying of DI Transmission Pipes (K-9 class) conforming to IS	From the referred item in the price bid, we	Clarified as:-
	Page No. 27	12288:2002 specification including excavation, sand bedding, jointing, backfilling, transporting and necessary road restoration works including providing and laving	understand that supply of transmission pipes is not in bidder's scope of work. Kindly confirm.	Supply of pipe is not in bidder's scope as explained in NIT, Appendix-9, foot note Sl.No. 1.
43	Para No/	including providing and laying of DI fittings(specials)/CI fitting(specials) mechanical type and suitable DI valves as per relevant IS Code and Design, drawing and construction of pipe crossing steel truss bridges across rivers, nallah, etc. and chambers for Air Valve, Scour Valve and Sluice Valve including	Similarly, if the sizes and length of pipe changes, fittings for the same shall also change. We understand that the change in fitting quantity shall be payable as per actuals. Kindly confirm.	Scope of work as per NIT will be maintained.
	Clause No. 2	Valve and Sluice Valve including testing of pipe joints, fittings, valves etc. and disinfection of all pipes, trial run and commissioning etc. complete. (Necessary pipes shall be supplied by the dept. and Contractor will arrange the necessary items/ equipment's/ water etc. required for hydraulic testing)	Also in the referred clause, valve chambers are mentioned. For uniformity among the bidders, kindly provide typical General Arrangement drawings for the valve chambers viz. Sluice Valve Chamber and Air Valve Chamber.	R.C.C valve chambers as per BIS standards have to be provided whenever necessary.
	Section No.	,,,,,,,,,,,,,,,,,,,,,,,,,,,,,,,,,,,,,,,	Kindly provide us the % losses to be considered in	Clarified as:-
	Page No.		following components: 1. Raw Water Pumping Mains from Intake to WTP	As per CPHEEO manuals and benchmark on Water Supply and Treatment
44	Para No/ Clause No.	-	 Treatment Losses at WTP Transmission Mains from WTP to Reservoirs Distribution Mains 	standards.

		<u></u>		
45	Section No. Page No. Para No/ Clause No.	-	Kindly provide us the hours of operation of the pumping machineries to be considered.	Clarified as:- 18-20 hrs/day
46	Section No. IV Page No Para No/ Clause No	-	Kindly provide us the staging heights of Service/ emergency Reservoirs.	Clarified as:- 15m staging height
47	Section No. Page No. Para No/ Clause No.	-	Kindly confirm that the electricity and diesel charges are in Client's scope during O&M period.	Clarified as:- All included in bidders scope of O&M.
48	Section No. Page No. Para No/ Clause No.	-	We understand from the BoQ that only supplying & Installing water meters is in the scope of the contractor whereas, water meter reading, billing and revenue collection is not in contractor's scope. Kindly confirm.	Clarified as:- Water meter reading, billing and revenue collection not in bidders scope
49	Section No. Page No. Para No/ Clause No.	-	Please let us know the frequency of payment during the O&M period.	Clarified as:- Quarterly as per NIT clause No. 6.1 of Section-VI of General Conditions of Contract.
50	Section No. Page No. Para No/ Clause No.	-	As the manpower for O&M is high in number and there is huge variation in the manpower wages for a 5 year O&M job, kindly consider the price adjustment clause for O&M period also.	Clarified as:- No escalation will be allowed as per NIT.
51	Section No APPENDIX -9	Construction of dedicated power feeder: (I) Design, Drawing and Construction of dedicated power feeder including Power	As referred from the clause, we understand that Bidders Electrical Scope of work starts from receiving 3Ph, 3W, 50Hz Incoming	Clarified as:- 1. In case of WTP-inlet power cables from the sub station upto the control panel of WTP and
	Page No. 32	Supply, Outdoor Substation, Power Distribution, Indoor Lighting, Outdoor Lighting and Earthing materials and etc.	Power supply from Client / Electricity Board Substation through Overhead Transmission Line	its subsequent connections to the various electrical/mechanical

	Para No/ Clause No. 9	Complete at Sangaiprou Complex 1.3 km.	(Dedicated Transmission Line) to Pump House Premises and further distribution up to tail end. Kindly confirm. Kindly provide the Incoming Voltage level in each Pump House for our consideration and understanding.	components fitted to the WTP i/c proper lighting system of the WTP. 2. In case of Intakesinlet power cables from the sub station upto the control panel of intake and its subsequent connections to the pump/motor i/c lighting system.
				phase, 230 V upto 5 kW of connected load. (b) AC 50 cycles, three phases, 400 V above 5 kW and upto 50 kW of connected load.
	Section No.			Clarified as:- 1. In case of WTP-inlet power cables from the
	Page No.		As per Tender Document, Scope of Works, Battery	sub station upto the control panel of WTP and its subsequent
52	Para No/ Clause No.	Electrical Scope of work, Battery Limit, Technical Specification and BOQ for Proposed Scheme.	Limit, Detailed Technical Speciation and Detailed BOQ for Electrical Works are not provided. Kindly provide the above details for understanding the Electrical System and Power distribution for the proposed scheme.	connections to the various electrical/mechanical components fitted to the WTP i/c proper lighting system of the WTP. 2. In case of Intakesinlet power cables from the sub station upto the control panel of intake and its subsequent connections to the pump/motor i/c lighting system.
53	Section No. Page No. Para No/ Clause No.	Single Line Diagram (SLD)	Kindly provide the Single Line Diagram for better understanding of the system.	Clarified as:- Explained as above SI.No52
54	Section No. Tender document APPENDIX -9	Providing and fixing 15 mm dia. Pre-paid Water Meter BIS/IS certified magnetic type class-B confirming to IS:779 or IS:2373 standards with latest amendments with two	As per the referred clause, magnetic type class-B water meter to be provided. Kindly provide the detailed technical specification and clarify the	Pre-paid Domestic Water Meter of Magnetic type class-B confirming to IS:779(domestic)

	Page No. 26/66 Para No/ Clause No. Sl. No. I	connectors (appropriate according to size) on both supply side and delivery(consumer) side with necessary accessories including GI pipes of required length, excavation and re-filling, cutting, threading the pipe and testing etc complete 29532 Nos	type of water meters (AMR or AMR ready) to be considered.	amendments with two connectors (appropriate according to size) on both supply side and delivery(consumer) side with necessary accessories from any reliable make.
55	Section No. Tender document APPENDIX -9	Providing and fixing enclosed type bulk water meters with necessary materials including construction of chambers and making connection with main	As per the referred clause, enclosed type bulk meter to be provided. Kindly provide the detailed technical specification and	Clarified as:- Bulk Water Meter of Magnetic type confirming to IS:2373(bulk) standards with latest amendments with two connectors (appropriate
	Page No. 26/66 Para No/ Clause No. Sl. No. J	etc. all complete. 100mm dia 19 nos. 150mm dia 6 nos. 200mm dia 1 nos.	application of these water meters with approved make for our necessary consideration.	according to size) on both supply side and delivery(consumer) side with necessary accessories
	Section No. Tender document		As per the tender document, we presume that the scope of Instrumentation and Automation is only limited	Clarified as:- No Supervisory control and data acquisition (SCADA) system is included.
56	Page No. Para No/ Clause No.	<u>-</u>	to providing water meters as per the BOQ and there is no scope of Control and Automation under the scope of this tender. Kindly clarify and confirm the same.	
57	Para No/ Clause No.	-	We presume that all the liquid retaining structures shall be designed as limit state method with limiting crack width of 0.2mm as per latest IS 3370.	All water retaining structures shall be as per IS 3370 and CPHEEO manuals standards.
	Section No. Page No.		As the availability of Natural Sand is becoming scarce, we request you to allow the bidders to use	Manufactured/ crushed sand will not be
58	Para No/ Clause No.	-	manufactured / crushed sand, which complies with the design criteria and satisfies the codal provision. Kindly confirm.	

F0.	Section No. Page No.		We request you to provide specifications for construction of Intake,	Clarified as:- As per NIT Appendix-9 Schedule of Items for Intake, WTP, Service
59	Para No/ Clause No.	-	WTP, Service Reservoir, Overhead tank & Emergency Reservoir.	Reservoir, Overhead tank & Emergency Reservoir. Also, River profile attached as Annexure-II
	Section No.		Kindly provide the bathymetry survey at Intake location and	Clarified as:- Typical site Plan is
60	Page No. Para No/ Clause No.	-	contour survey at WTP location if the same is available with Client.	shared as Annexure-V Also, River profile attached as Annexure-II
	Section No. Appendix 9	Design, drawing and construction of pipe crossing steel truss bridges across rivers, nallah, etc. and	From the referred clause, we request you to provide	
61	Page No. 24	chambers for Air Valve, Scour Valve and Sluice Valve including	the length, width and number of pipe crossing	Clarified as:- Shared as Annexure-III
	Para No/ Clause No. 1 - 3	testing of pipe joints, fittings, valves, and disinfection of all pipes, trial run and commissioning, etc. complete.	steel truss bridges across rivers, nallah.	
	Section No.		We presume that any extra items executed by the	Clarified as:-
62	Page No.	-	contractor shall be paid at actual market rates	Bidders shall execute on works within the NITs
	Para No/ Clause No.		prevailing at the time of execution. Kindly confirm	scope of work.
	Section No. Appendix 9	Laying of DI Distribution Pipes (K-7 class) conforming to IS 12288:2002 specifications	We understand that the requirement of sand	Clarified as:- Sand bedding shall be
63	Page No. 24 Para No/ Clause No. 1 - 3	including excavation, sand bedding, jointing, backfilling, transporting	bedding is only for areas of rocky strata. Kindly confirm.	provided for whole lengths of pipe.
64	Section No. PWD Form 12	"during the execution of the work, the contractor(s) shall be bound, in all case in which the time allowed for any work exceeds one month, to	From the referred clause, we understand that the milestone LD levied for the cases mentioned in the	Clarified as:- Compensation levied will be calculated on the
	Page No. 49	complete one-fourth of the whole of the work before one-fourth of the whole time allowed under the contract has	referred clause will be calculated on the value of unfinished works i.e. 1% per month of value of	value of contract i.e 1% of contract amount.

	Para No/ Clause No. 22	elapsed, one-half of the work, before one-half of such time has elapsed; and three-fourths of the work before three-fourths of such time has elapsed. In the event of the contractor(s) failing to comply with this condition he/they shall be liable to pay as compensation an amount equal to one percent, or such smaller amount as the Superintending Engineer"	unfinished works. Kindly confirm.	
65	Section No. Section VI Page No. 43 Para No/ Clause No. 6	Payments to the contractor	We request you to provide the period of certification and period of payment of RA bills as the same is not mentioned in the tender document. Also we request you to provide the same for the release of final bill.	Clarified as:- As per NIT Clause 6.1 of Section-VI General Conditions of Contract payment will be made on quarterly basis.
66	Section No. Section VI Page No. 24 Para No/ Clause No. 1	Laying of DI Distribution Pipes (K-7 class) conforming to IS 12288:2002 specifications including excavation, sand bedding, jointing, backfilling, transporting and necessary road restoration works including providing and laying of DI fittings (specials)/CI fittings (specials) mechanical type and suitable DI valves as per relevant IS Code and providing and fixing of Prepaid Water Meter BIS/IS certified magnetic type class-B confirming to IS:779 or IS:2373 standards with latest amendments with two connectors	As per the referred clause, the scope of the contract includes providing and fixing of pre-paid water meters. In this connection, we request you to provide the mechanism involved for the same for the bidders to assess.	Clarified as:- Pre-paid water meters (along with necessary accessories) have to be provided inside the boundary wall of the consumers.
67	Section No. Appendix 9 Page No. 32 Para No/ Clause No. 7	Construction of Laboratory Building	We request you to provide the dimension and area for the laboratory building	Clarified as:- As per NIT Appendix-9, Schedule of Items of Construction of Laboratory Building Design, Drawing and Construction of Single Storey RCC Laboratory Building with tile flooring, anodized Aluminium Windows and Ventilators

				including Laboratory Equipment, Glass Wares, Reagents, Chemicals, Incubator etc. and other miscellaneous items as required for the analysis of Water Quality as per CPHEEO manual on water supply and treatment /WHO and conforming to NABL recommended standard at Canchipur having plinth area of 150 sqm.
68	Para No/ Clause No.	-	Kindly provide the detention time to be considered for treated water reservoir at Water Treatment Plant.	Clarified as:- Schedule of Item, foot note SI. No. 4 of Appendix-9 in NIT "Liquid Retaining Structures should conform to IS 3370:2(2009), CPHEEO manual on Water Supply and Treatment"
	Section NoBOQ Page No	"Design, Drawing, Construction, Commissioning	As per the referred clause, we presume that WTP process units shall be designed for required capacity (5.45MLD)	Clarified as:- 20% Overloading must be considered for WTP as a whole. Also, WTP shall output
69	Para No/ Clause NoS. No. 5	and trial run of different units of Water Treatment Plant 5.45 MLD (i/c 20% overloading) MLD capacity at Ningthempukhri as per specification mentioned in the Schedule and as per items".		capacity of 5.45 MLD and treatment losses to be considered while designing the WTP.
70	Section NoBOQ Page No Para No/ Clause NoS. No. 5.01	"Designing, Drawing, Providing and Constructing in-situ R.C.C. Aeration."	As per the referred clause, We presume that bidder is free to choose WTP units level as per bidder's design.	Clarified as:- The minimum depth of filter outlet pipe to the Emergency /Ground reservoir shall not be more than 1 meter below GL fixed by the Department at site.

	Section		Kindly confirm the	Clarified as:-
	No General		operating hours to be considered to design the	18-20 hrs/day
71	Page No	-	WTP.	
	Para No/			
	Clause No.			
	-		As you the vefermed alone	Clarified
	Section	"Designing, Drawing, Providing	As per the referred clause, we understand that, Dirty	Clarified as:- Dirty backwash water
	NoBOQ	and Constructing R.C.C. Sludge	backwash water from filter	from filter backwash tank
		and Waste Water disposal system (sludge and waste	backwash tank shall be	shall be collected first at
	Page No	water pond) including	recycled to WTP inlet and	sludge sump then
	- J	recirculation of waste water by	sludge from clarifier shall be collected in sludge	recycled to WTP inlet and sludge from clarifier
		providing Recirculation Pump of	sump (i.e. sludge pond)	shall be collected in
72		required size including laying of various diameters NP3 type	which will be further	sludge sump (i.e. sludge
	Para No/	R.C.C. pipes for conveyance of	discharged to nearby drain	pond) which will be
	Clause	sludge and waste water from	without any specific treatment. Kindly confirm if	further discharged within the WTP complex
	NoS. No.	Flash Mixer, Clarifier, Filter and Clear water Reservoir (over	our understanding is	without treatment.
	5.08	flow) including all Civil,	correct.	
		Mechanical, Electrical works	Also confirm the distance of sludge disposal drain	
		complete."	from WTP campus.	
	Section		1	
	No		We presume that WTP	Clarified as:-
73	General Page No	_	shall be manually operated	SCADA ready valves and
	Para No/		with manual valves/ Sluice	sluice gates shall be
	Clause No.		gate. Kindly confirm.	provided.
	- Section			
	No			
	General		Kindly confirm, whether	Clarified as:- Filter bed shall be
74	Page No	-	filter beds shall be covered	designed as R.C.C
	Para No/ Clause No.		or open to sky.	covered structure.
	-			
	Section			
	No		Vindly provide the detailed	Clarified sec
75	General Page No	_	Kindly provide the detailed raw water quality analysis	Clarified as:- Water testing report is
/ 5	Para No/		report to design the WTP.	provided as Annexure-VI
	Clause No.		.	
	- Coeticis			
	Section No			
	General		Kindly provide the WTP	Clarified as:-
76	Page No	-	Plot contour diagram in CAD format to design the	Typical site plan is
	Para No/		WTP.	provided as Annexure-VI
	Clause No.			

				1
77	Section No General Page No	-	Kindly confirm the number of days to be considered to design the chlorine cylinder storage area.	Clarified as:- 3 months
78	Section No. Section I Page No. 4 Para No/ Clause No. 1 (I)	Last Date & Time for receipt of original copies of the BID SECURITY (EMD) and Tender Fee - 14.00 hours of 27/01/2020 Time & Date of opening of TECHNICAL BIDs- 14.00 hours of 31/01/2020	In manipurtenders.gov.in portal, bid due date and opening of Technical bid is mentioned as on 10.02.2020. We understand that 31/01/2020 in tender document is typographical error. Kindly confirm.	Amended as:- Section-I, Clause No1(I)"Time & Date of opening of TECHNICAL BIDs-14.00 hours of 31/01/2020" shall be read as "Time & Date of opening of TECHNICAL BIDs-14.00 hours of 26/02/2020"
80		ii) Basic and detailed engineering including procurement and Construction of Water Supply Infrastructure for at least past 5 years (FY2014-15 to FY2018-19) in the member countries of NDB.	We are executing 2 Nos of Municipal Water supply projects at MP for MP Jal Nigam ,one project is 90% completed and other is 75% completed. Please confirm whether we can qualify with the same.	Clarified as:- As per NIT.
81	E 1.	Penalty for delay as per Clause 2 (i) of CPWD-FORM-8 will be imposed and incentive for early completion will be considered as per the decision of Government in later stage. The clause 2 (i) of CPWD-FORM-8 is as follows "Compensation for delay of work: @ 1.5 % per month of delay to be computed on per day basis. Provided always that the total amount of compensation for delay to be paid under this condition shall not exceed 10 % of the tendered value of work or of the tendered value of the item or group of items of work for which a separate period of completion is originally given. The amount of compensation may be adjusted or set-off against any sum payable to the Contractor under this or any other contract with the Employer.	In view of magnitude of project, LD @ 1.5 % per month of delay to be computed on per day basis is huge. Request to lower the same to at least @ 0.05 % per month of delay to be computed on per day basis	Clarified as:- Penalty for delay will be as per NITs Section-II (ITB) Clause E.1 "Penalty for delay"
82	Section No. II	No escalation will be allowed. The price quoted should be	Request to provide the Escalation Clause for	Clarified as:-
1		- p		1

	Page No.5 Para No. / Clause No. A3.1	firm during the validity of contract period.	Labour, Cement, Steel, Material, POL during construction and maintenance period as the work completion period is specified for 2 years and Maintenance specified for 5 years to avoid the quoting of Speculative Tender.	No escalation clause will be allowed.
83	Section No. II Page No.8 Para No. / Clause No. 2.2	All duties, taxes, labour cess and other levies payable by the contractor under the Contract, or for any other cause as of the date 28 days prior to the deadline for submission of bids, shall be included in the rates and prices and the total Bid Prices submitted by the Bidder.	We agree that, the Bidder will consider all duties, taxes, labour cess and other levies payable by the contractor under the Contract as on the date 28 days prior to Tender. The Statutory variations beyond the considered 28 days are to be reimbursed to the Bidder. Please clarify as the GCC clause 5.2 on page 43 is not clear.	Clarified as:- The rates quoted are inclusive of labour cess, GST applicable, all taxes and duties complete and for any other cause as of the date 28 days only prior to the deadline for submission of bids.
84	Section No. VI Page No.43 Para No. / Clause No. 5.2	Cost Escalation affecting the Applicable Law, with respect to taxes and duties and idle period which increases or decreases or due to delay of works in any case, the cost incurred by the Contractor in performing the works occurred will not be accepted by the Employer in any case.	The clause may be amended for idle period which increases or decreases or due to delay of works in any case if the delay is attributable to the Contractor.	Clarified as:- No change in NIT.
85	Section No. III Page No.11 Para No. / Clause No. A1 Sl.No. 3 in Table	Average Construction Turnover: The Bidder showing a minimum average turnover of not less than Rs.70.00 Crore from execution of water supply and other Civil Engineering works	Whereas, in Appendix – 4 it was mentioned that Certified that, the Turnover of M/s from execution of water supply works during previous three (03) financial years is as below. It was not mentioned Other Civil Engineering works. Request to include the words of Other Civil Engineering works.	Amended as:- In NIT Appendix-4 "Average Turnover Certificate For Last 3 Financial Years" the line " execution of water supply works during the previous three (03) financial years" will be read as "execution of Water supply and other Civil Engineering Works during the previous three (03) financial years"
86	Section No. IV	As on date, we are not disallowed / debarred /	33.332	Amended as:-

	Page No.22	delisted / blacklisted for participation in any D.I. pipe	The words of D.I. pipe supply tender may be	In NIT, Appendix-7 the line "
	Para No. / Clause No. Appendix - 7 - 2 nd	supply tender by any Govt	changed.	participation in any D.I. pipe supply tender" shall be read as " participation in any
	Para			tender".
87	Section No. IV Page No.24	Scope of the Work:- The nature of work will include Design, Drawing, Construction, Commissioning, Testing and	We presume that the Trial Run 3 months before commissioning is after the period of completion.	Clarified as:- Completion date is inclusive of Trial Run
	Para No. / Clause No. Appendix - 9 - Table 2 nd Para	Trial Run (3 months before commission)	Please clarify.	

General Clarification: -

1. If a single bidder applies in all the three packages, the qualification requirement will be sum total of average annual turnover required in individual tenders taken together. Similar formula will apply in case single bidder bids for two packages. Accordingly, only the number of packages in sequence corresponding to the total turnover calculated as above will be consider and the remaining package(s) will not be considered both for technical & financial bid.

Chief Engineer

PHED, Govt. of Manipur

SUB-SOIL INVESTIGATION AT SANGAIPROU, IMPHAL

Motho	d of ha	ring					E31	IGA	\ I	U	11	A I	3	A	IAC	a A	117	ROU, IMPHAL				
	d of bo = 0.30																					
GWL			SPT,per 30 blows N-value				SPT,per 30 blows N-value				SPT,per 30 blows N-value											
Elevation-R.L. in m	Depth in m from ref.level	Depth of samplig in m	Type of sampling	SIT	N-V	15 cm	N	Corrected-N Value		Graphical representation of N-value							of	Stratification				
1	2	3	4			5		6		7			8									
	0.00								0				25	i			5	0.00111 1.00111				
	0.50																	Very soft, gray silty clay layer, trace of sand				
	1.00																	uace or sand				
	1.50	1.50	D	1	2	2	4	4	1									1.50m - 4.00m				
	2.00								1									Medium stiff, dark gray silty clay				
	2.50																	layer with fine sand				
	3.00	3.00	D	2	2	4	6	6														
	3.50								П													
	4.00								П									4.00m - 6.00m				
	4.50	4.50	D	1	0	2	2	2										Soft gray clay layer, trace of silt				
	5.00								П													
	5.50								П													
	6.00	6.00	D	1	1	2	3	3	Ħ									6.00m - 7.50m				
	6.50								T									Soft, black and brown Organic soil				
	7.00								Ħ									layer,				
	7.50	7.50	D	2	1	2	3	3	T									7.50m - 9.00m				
	8.00								٦									Soft dark gray clay layer, trace of				
	8.50															1	1	silt				
	9.00	9.00	D	2	2	3	5	5	\Box								\top	9.00m - 12.00m				
	9.50															\dashv	\dashv	Medium stiff blackish clay layer,				
	10.00												П				\top	trace of silt				
	10.50	10.50	D	2	2	3	5	5									\top					
	11.00								П								1					
	11.50								П								1	11.50m - 15.00m				
	12.00	12.00	D	2	1	2	3	3	П								1	Soft to Medium stiff dark gray clay				
	12.50								\sqcap							1	1	layer, trace of silt				
	13.00								\sqcap							\dashv	\dashv					
	13.50	13.50	D	2	2	2	4	4	П								\top					
	14.00															\dashv	\top					
	14.50								П							\dashv	\top					
	15.00		D	1	2	2	4	4	$\dagger \dagger$								\top					

SUB-SOIL INVESTIGATIONAT MINUTHONG, IMPHAL

Metho	d of bo	ring –			-	-	. 1 1 1	201		А	. 1 1		1 1/	7 1	. 11	111	110	THONG, IMPHAL
	= 0.40																	
Elevation-R.L. in m	Depth in m from ref.level	Depth of samplig in m	of sampling	S	PT,p N Obse	er 30 I-valu erved alue	е	Sorrected-N Value		represent			raphical entation of -value		f	Stratification		
			Type (SIT	15 cm	15 cm	Ν											
1	2	3	4		į	5		6					7	,				8
	0.00								0		1		25				50	0.00m - 0.50m
	0.50																	Very soft, dark gray silty clay layer
	1.00																	0.50m - 3.00m
	1.50	1.50	D	1	2	2	4	4	Ц									Soft to Medium stiff dark gray
	2.00																	yellowish tinge clay layer, trace of silt
	2.50																	
	3.00	3.00	D	1	3	2	5	5										3.00m - 6.00m
	3.50																	Medium stiff, dark gray clay layer,
	4.00										T T			trace of silt				
	4.50	4.50	D	1	2	2	4	4										
	5.00								П									
	5.50								П									
	6.00	6.00	D	1	1	1	2	2										6.00m - 7.50m
	6.50								1									Soft blackish Organic clay layer
	7.00																	
	7.50	7.50	D	1	2	2	4	4										7.50m - 8.50m
	8.00																	Medium stiff gray clay layer, trace
	8.50																	8.50m - 9.70m
	9.00	9.00	D	2	3	3	6	6		}								Medium stiff blackish gray clay
	9.50																	layer, trace of silt
	10.00																	9.70m - 15.00m
	10.50	10.50	D	2	2	2	4	4										Medium stiff dark gray clay layer,
	11.00																	trace of silt
	11.50																	
	12.00	12.00	D	1	2	2	4	4							1			
	12.50								П									
	13.00																	
	13.50	13.50	D	2	2	2	4	4	П						İ			
	14.00								П									
	14.50								П									
	15.00	15.00	D	1	2	2	4	4	П									

SUB-SOIL INVESTIGATION AT KHUMAN LAMPAK, IMPHAL

Metho	d of bo	ring =	Wa	sh b	oring													
GWL:	= 0.50	m bel	ow k															
Æ	ref.level	g in m	g		Obse	er 30 I-valu erved alue	е											
Elevation-R.L. in m	Depth in m from ref.level	Depth of samplig in m	Type of sampling	SIT		15	N	Corrected-N Value		Graphical representation of N-value				ior		of	Stratification	
1	2	3	4	cm		cm 5		<u>ن</u> 6					7	7				8
	0.00								0				25				50	
	0.50								H									0.00m - 1.50m Very soft, dark gray silty clay layer,
	1.00								Н	-								with gravel
	1.50	1.50	D	1	0	1	1	1	Н	_								1.50m 2.50m
	2.00	1.00		'	 		•	'		1								1.50m - 3.50m Very Soft, gray silty clay layer
	2.50								H	1								
	3.00	3.00	D	1	0	0	0	0	H		1						+	-
	3.50			-					H				3.50m - 6.50m					
	4.00								H				Soft, dark gray silty clay layer					
	4.50	4.50	D	1	1	2	3	3										
	5.00												-					
	5.50																	
	6.00											١						
	6.50	6.50	D	1	1	1	2	2				Ħ						6.50m - 7.50m
	7.00											T						Soft blackish Organic clay layer,
	7.50	7.50	D	1	2	2	4	4										7.50m - 10.00m
	8.00																	Medium stiff dark gray clay layer,
	8.50																	trace of silt
	9.00	9.00	D	2	2	2	4	4										
	9.50																	
	10.00																	9.00m - 12.00m
	10.50	10.50	D	2	2	3	5	5										Medium stiff blackish clay layer,
	11.00								Ш									trace of silt
	11.50								Ш									
	12.00	12.00	D	1	2	2	4	4	Ш									12.00m - 15.00m
	12.50								Ш									Medium stiff dark gray clay layer, trace of silt
	13.00									t like the second secon			Trace of sill					
	13.50	13.50	D	2	2	2	4	4	\sqcup	_		1						
	14.00								\sqcup			1						
	14.50								\sqcup	4		1						
	15.00	15.00	D	1	2	3	5	5										

ANNEXURE-II

DETAILS OF RIVER PROFILE AT DIFFERENT RIVERS

Name of Rivers	High Flood Level (in meter)	River Bed Level (in meter)	Normal water level (in meter)
Imphal River	786.44	777.00	778.25
Iril River	790.40	777.40	778.60
Confluence point of Imphal &Iril Rivers	783.70	770.67	771.92

RIVER CROSSINGS

Name of Package	Estimated Cost of Package	Number of River crossings	Total length
NIT No. CE/PHE/3- 94/NDB(W)/P-I/2019/2740 dt. 26/12/2019	Rs. 234.59 Crore	9 Nos	339.00 m
NIT No. CE/PHE/3- 94/NDB(W)/P-II/2019/2741 dt. 26/12/2019	Rs. 220.44 Crore	1 Nos	50.00 m
NIT No. CE/PHE/3- 94/NDB(W)/P- III/2019/2742 dt. 26/12/2019	Rs. 260.95 Crore	19 Nos	825.00 m

Format for Submitting Bank Guarantee as Earnest Money

(For Works)

TENDER NO. D	ate:
(To be submitted in Rs. 50/- Non-Judicial Stamp Paper to be purchased in the r bank)	name of the issuing
To,	
The Executive Engineer,	
Water Supply Maintenance-II,	
PHED, Manipur	
Imphal-795001	
WHEREAS (Agency's name) (There	einafter referred to
as "Agency"), a Corporation/ Company/ Firm having its regis	tered office at
Rs (EMD amount) in connection with its tender for the work with reference	
Bid (TENDER NO dated) as per specification and terms and	
therein. WHEREAS the Agency as per "Tender Notice, SI no. 6 (page 1) BID SECURIT	
has agreed to establish a Bank Guarantee in Your favour through us valid up to	
(Date)	
We (Bank) hereby agre	ee and undertake to
pay you on demand the said amount of Rs (EMD amount) without any prote	
event the Agency/Tenderer after submission of his tender, resiles from or withdraws	
the terms and conditions thereof in a manner not acceptable to you or expresses	_
accept the work order and/ or fails to sign the contract within stipulated period	for the work under
"Notice Inviting Bid (TENDER NOdated).	
1. Your decision as to whether the Agency/Tenderer has resiled from or has withdre	
modified the terms and conditions thereof in a manner not acceptable to you or	•
unwillingness to accept the order and/or Letter of Intent issued by you on the Agen	• •
work Notice Inviting Bid (TENDER NO dated) in this regard binding on us and we shall not be entitled to question the same.	u, shali be ilhal and
biliding off us and we shall not be enditied to question the same.	
2. Notwithstanding anything contained in the foregoing, our liability under this	Guarantee shall be
restricted Rs (EMD amount).	

3. This Guarantee shall remain valid (validity for a period of 135 days after the deadline date for bid submission) and in full force and effect up to (Date) and shall expire thereafter unless an

intimation is given to the Bank by you earlier in writing discharging us from our obligation under this Guarantee.

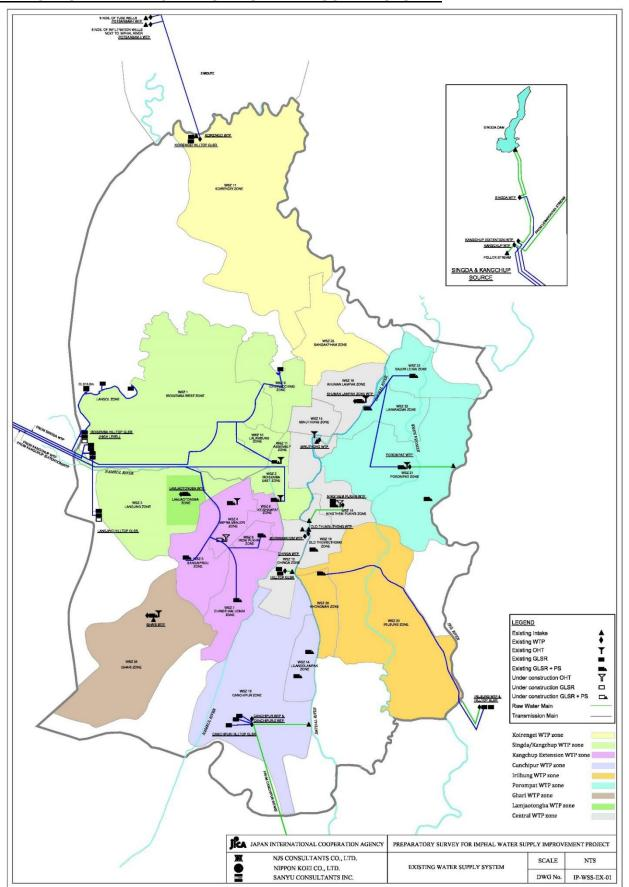
Guarantee.

- 4. We shall not revoke this Guarantee during its currency except by your consent in writing.
- 5. This Guarantee shall not be affected by any change in the constitution of the Agency/Tenderer or yourselves or ourselves but shall ensure to your benefit and be enforceable against our legal successors or assignees by you or your legal successors.
- 6. Notwithstanding anything contained herein above unless a demand or claim under this Guarantee is made on us in writing within six months from the date of expiry of this Guarantee we shall be discharged from all liabilities under this Guarantee thereafter.

7.	We have power to issue this Guarantee under our Memorandum and Articles of Association and the
unc	dersigned who is executing this Guarantee has the necessary power to do so under a duly executed
Pov	wer of Attorney granted to him by the Bank.

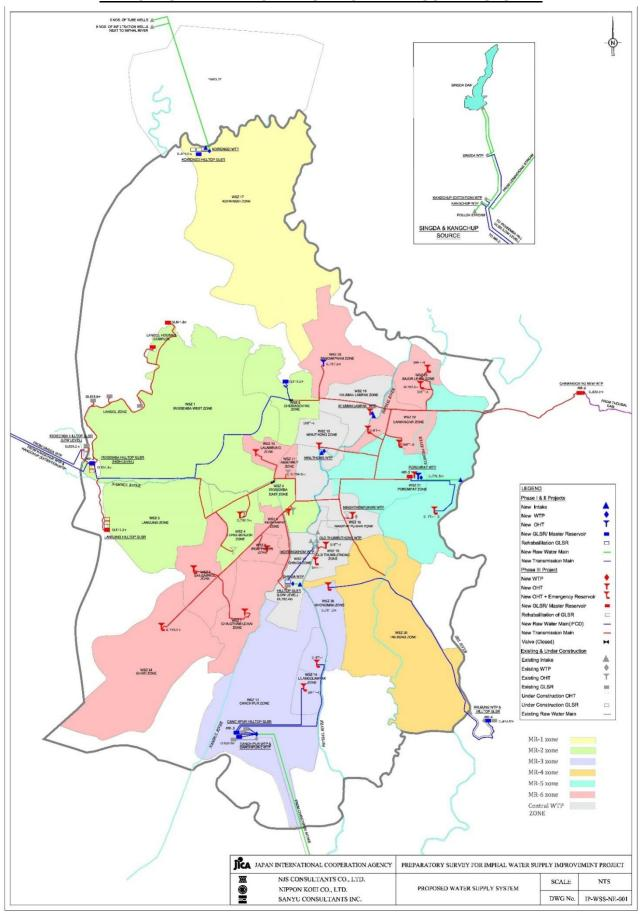
	Signed and Delivered
For and on behalf of	Bank
	(Banker's Name)
	ger

TYPICAL SITE PLAN FOR EXISTING WATER SUPPLY SYSTEM

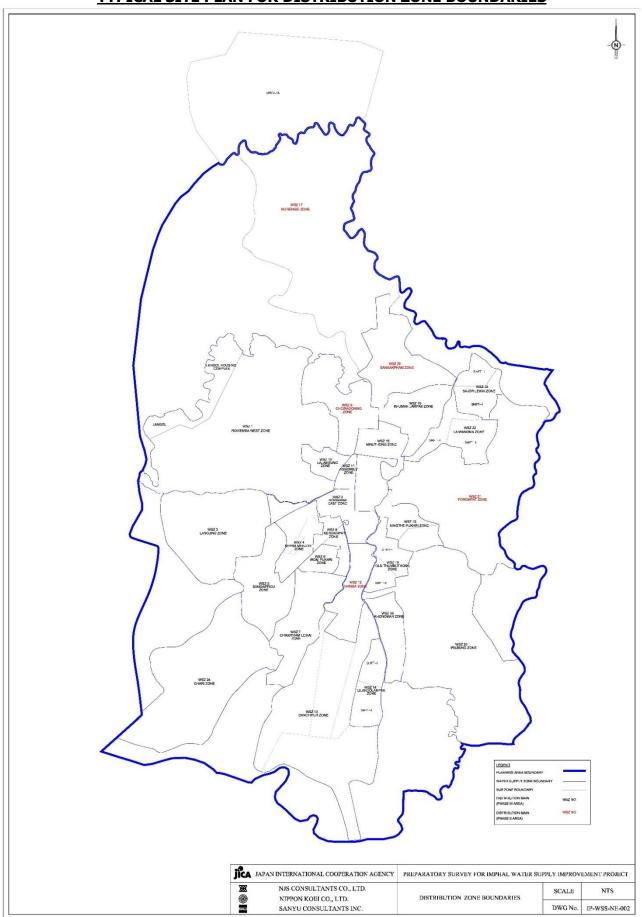


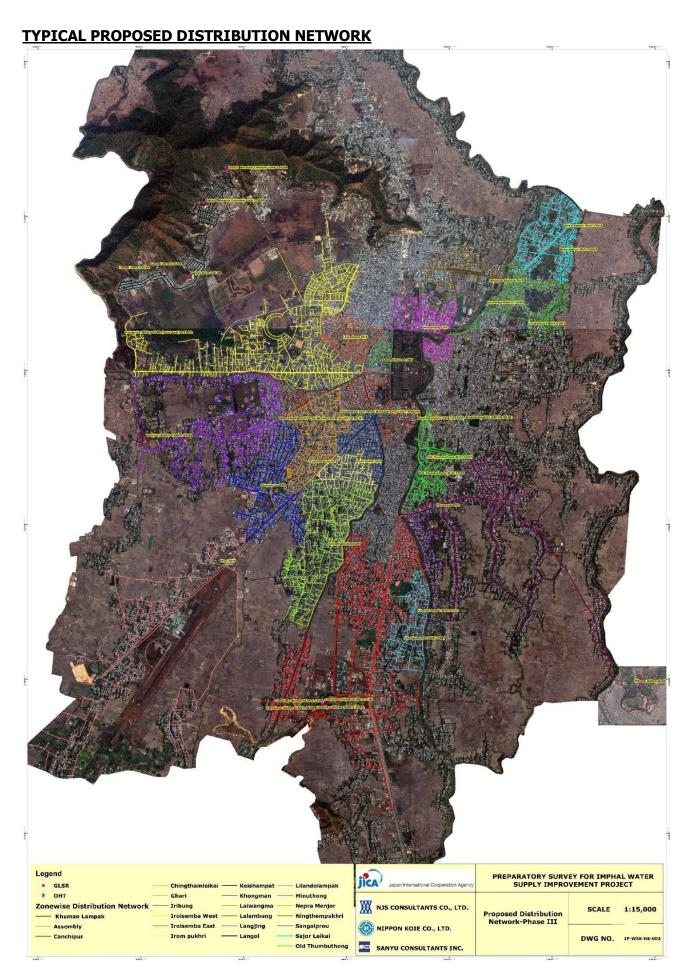
Page 33 of 41

TYPICAL SITE PLAN FOR EXISTING WATER SUPPLY SYSTEM



TYPICAL SITE PLAN FOR DISTRIBUTION ZONE BOUNDARIES





Page **36** of **41**

ANNEXURE-VI WATER TEST REPORT FOR IMPHAL RIVER AT KHUMANLAMPAK (RAW WATER)

STATE LABORATORY, PHED, GOVT. OF MANIPUR

SL/PHED, Manipur Page No. 1/1

Lamphelpat - 795									
Email slabphedma			TEST REPORT	TEST REPORT					
Name & Address of Customer: Executive Engineer W/S Maintenance Division- I PHED, Manipur			Report No. SL/PHED/TC768	Report No. SL/PHED/TC768819000000544P					
			Date of Report:- 19-09-2019						
			Sample ID :25 /9.		(#(E()) 3) 3)				
			Date of Receipt of Sample:-	19-09-2019	E de la lace de lace de la e de lace de lace de la lace de lace				
, TED, Manip	,,,,		Date of Performance: -19-09		, ALEN				
			Ref. No. Nil						
			Date :- 19-09-2019		Certificate No. TC-7688				
1	1	Description of Sample (A	s declared by customer)	Water					
- 2	2	Sample Mark (if any, give	en by the customer)	NA					
3	3	Date of Sampling by the	Customer	19-09-2019					
4	4	Source & Place of Sampl	ing	Imphal River at Khuma	nlamnak (Raw Water)				
5	5	Environmental conditions	during sampling	NA	manipus (Mari 17 Mari)				
6 Sampling Plan & Procedures used				NA					
7	7.	Quantity of Water		1 Litre					
		Wa harabu cartifu that	the following sample submitted to		14 2 4 11 1				

Analysis Results (As per IS 10500:2012)

1. Chemical Testing

SIN	Characteristic	Acceptable Limit	Permissible Limit	Method of Test		Re	sults	
		3000000			1	2	3	4
1	Turbidity in N.T.U	1	5	APHA 23rd Edition 2130 B	85.00			1
2	pH value at 25°C	6.5-8.5	No Relaxation	APHA 23rd Edition 4500-H* B	6.90			-
3	Total Alkalinity in mg/l as CaCO3	200	600	APHA 23rd Edition 2320 B	42.00	-		+
4	Total Hardness in mg/l as CaCO3	200	600	APHA 23rd Edition 2340 C	74.00			
5	Iron (as Fe) in mg/l	1.0	No Relaxation	APHA 23rd Edition 3500-Fe B	0.66			1
0	Chloride (as Cl) in mg/l	250	1000	APHA 23rd Edition 4500-C1 B	20.00			-
7	Total Dissolved Solids in mg/l	500	2000	APHA 23rd Edition 2540 C	66.00		_	_
8	Sulphate (as SO4) in mg/l	200	400	APHA 23rd Edition 4500-SO ₄ ² · E	0.00			-
9	Calcium (as Ca) in mg/l	75	200	APHA 23rd Edition 3500 - Ca B	13.60			_
10	Magnesium (as Mg) in mg/l	30	100	APHA 23rd Edition 3500 Mg B	9.72			
1.1	Electrical Conductivity in µmho/l			APHA 23rd Edition 2510 B	102.00			
12	Fluoride in mg/l as F	1.0	1.5	APHA 23rd Edition 4500-F D	0.50			

2. Biological Testing

1	*Total Coliform	0.	0	APHA 23rd Edition 9222-A	
2	*E- Coli	0	0	APHA 23rd Edition 9222-A	

*These parameters are not in the scopes of NABL accreditation.
The results relate only to the item(s) tested.
This Test Report shall not be reproduced except in full, without the permission of State Laboratory, PHED, Manipur. The reserved part of sample(s) shall be retained for 30 days from the date of Completion of Test.

ORY GO

Lamphelpat 795004

Prepared by - Th. Joychandra Singh

Signature: Designation Biologist

Authorized signatory:
Name:- S. Debenkanta Singh
Designation:- Chief Chemist
State Laboratory Lamphelpat, PHED Manipur

WATER TEST REPORT FOR SINGDA DAM (RAW WATER)

STATE LABORATORY, PHED, GOVT. OF MANIPUR

FF-13 SL/PHED, Manipur Page No. 1/1

Lamphelpat - 795004 Email: slabphedmanic Name & Address of C Executive Engin Project Constru- PHED, Manipur	@gmail.com Customer: eer ction Division	TEST REPORT Report No. SL/PHED/TC768 Date of Report.: 19-09-2019 Sample ID :24/9 Date of Receipt of Sample:	19-09-2019	A STORY STOR
		Date of Performance: -19-09 Ref. No. A.E-1/WSPCD/Lab	100	Certificate No. TC-7688
		Date :- 19-09-2019		33.11.0010.110.130.1000
1	Description of Sample (A	as declared by customer)	Water	
2	Sample Mark (if any, giv	en by the customer)	NA	
.3	Date of Sampling by the	Customer	19-09-2019	
4	Source & Place of Samp	ling	Singda Dam (Raw Wa	iter)
5	Environmental condition	s during sampling	NA	
6	Sampling Plan & Proced		NA	
7	Quantity of Water		1 Litre.	
	We hereby certify that	the following sample submitted to	the laboratory has been analyzed	with the following results

Analysis Results (As per IS 10500:2012)

1. Chemical Testing

SLN 0	Characteristic	Acceptable Limit	Permissible Limit	Method of Test		R	esults	
O.		Limit	Limit		1.	2	3	4
1	Turbidity in N.T.U	1	5	APHA 23rd Edition 2130 B	15.00			+
2	pH value at 25°C	6.5-8,5	No Relaxation	APHA 23rd Edition 4500-H ⁺ B	6.70			
3	Total Alkalinity in mg/l as CaCO3	200	600	APHA 23rd Edition 2320 B	40.00			
4	Total Hardness in mg/l as CaCO3	200	600	APHA 23rd Edition 2340 C	44.00			
5	Iron (as Fe) in mg/l	1.0	No Relaxation	APHA 23rd Edition 3500-Fe B	0.21			
6	Chloride (as Cl) in mg/l	250	1000	APHA 23rd Edition 4500-Cl B	20.00			
7	Total Dissolved Solids in mg/I	500	2000	APHA 23rd Edition 2540 C	49.00			
8	Sulphate (as SO4) in mg/l	200	400	APHA 23rd Edition 4500-SO ₄ 2- E	0.00			
9	Calcium (as Ca) in mg/l	75	200	APHA 23rd Edition 3500 - Ca B	8.00			
1:)	Magnesium (as Mg) in mg/l	30	100	APHA 23rd Edition 3500 Mg B	5.83			
11	Electrical Conductivity in µmho/l			APHA 23rd Edition 2510 B	75.00			
12	Fluoride in mg/l as F	1.0	1.5	APHA 23rd Edition 4500-F D	0.50			

2. Biological Testing

F	*Total Coliform	0	0	APHA 23rd Edition 9222-A	
2	*E- Coli	0	0	APHA 23rd Edition 9222-A	

^{*} These parameters are not in the scopes of NABL accreditation.

The results relate only to the item(s) tested.
This Test Report shall not be reproduced except in full, without the permission of State Laboratory, PHED, Manipur . The reserved part of sample(s) shall be retained for 30days from the date of Completion of Test.

Prepared by - Th. Joychandra Singh

Signature. Designation Biologist

ORY GO Lamphelpat 795004

Authorized signatory:
Name:- S. Debenkanta Singh
Designation:- Chief Chemist
State Laboratory Lamphelpat, PHED Manipur

WATER TEST REPORT FOR IRIL RIVER (RAW WATER)

STATE LABORATORY, PHED, GOVT. OF MANIPUR

SL/PHED, Manipur Page No. 1/1

Lamphelpat – 795004 Lamail slabphedmani@ Name & Address of Cu	stomer:	TEST REPORT Report No. SL/PHED/TC768	819000000543P	Water to the state of the state
Executive Engine		Date of Report - 19-09-2019		
Project Construct	tion Division	Sample ID :20 /9, 21/9, 22/9		
PHED, Manipur		Date of Receipt of Sample: - 1		Sent Sent Sent Sent Sent Sent Sent Sent
, itali, i i i i i i i i i i i i i i i i i i		Date of Performance: -19-09-	2019	
		Ref. No. A.E-1/WSPCD/Lab	test/2018-19/2	Certificate No. TC-7688
		Date :- 19-09-2019		Certificate No. 10-7000
1	Description of Sample (A	s declared by customer)	Water	
2	Sample Mark (if any, give	en by the customer)	NA	
3	Date of Sampling by the	Customer	19-09-2019	
4	Source & Place of Sample			at , 2. Iril River at Irilbung , engei & 4.Imphal River at Chinga
5	Environmental conditions	during sampling	NA	
6	Sampling Plan & Procedu	ires used	NA	
7	Quantity of Water		1 Litre.	
(1-027)	We hereby certify that	the following sample submitted to	the laboratory has been analyzed	with the following results

Analysis Results (As per IS 10500:2012)

1. Chemical Testing

5 N	Characteristic	Acceptable Limit	Permissible Limit	Method of Test		Resu	ilts	
					1	2	3	4
I	Turbidity in N.T.U	1	5	APHA 23rd Edition 2130 B	60.00	71.00	63.60	68.60
2	pH value at 25°C	6.5-8.5	No Relaxation	APHA 23rd Edition 4500-H B	6.96	6.92	6.89	6.81
3	Total Alkalinity in mg/l as CaCO3	200	600	APHA 23rd Edition 2320 B	80.00	80.00	84.00	60.00
4	Total Hardness in mg/l as CaCO3	200	600	APHA 23rd Edition 2340 C	96.00	110.00	54.00	56.00
5	fron (as Fe) in mg/l	1.0	No Relaxation	APHA 23rd Edition 3500-Fe B	1.01	0.62	0.68	0.80
0	Chloride (as CI) in mg/l	250	1000	APHA 23rd Edition 4500-Cl B	23.00	20.00	24.00	19.00
7	Total Dissolved Solids in mg/l	500	2000	APHA 23rd Edition 2540 C	143.00	136.00	68.00	72.00
8	Sulphate (as SO4) in mg/l	200	400	APHA 23rd Edition 4500-SO ₄ 2- E	0.00	0.00	0.00	0.00
9	Calcium (as Ca) in mg/l	75	200	APHA 23rd Edition 3500 - Ca B	20.00	21.60	11.20	11.20
10	Magnesium (as Mg) in mg/l	30	100	APHA 23rd Edition 3500 Mg B	11.18	13.61	6.32	6.80
1.1	Electrical Conductivity in µmho/l			APHA 23rd Edition 2510 B	220.00	210.00	105.00	110.00
	Fluoride in mg/l as F	1.0	1.5	APHA 23rd Edition 4500-F D	0.50	0.50	0.50	0.50

2. Biological Testing

Acres -							
1	*Total Coliform	0	0	APHA 23rd Edition 9222-A	***		
2	*E- Coli	0	0	APHA 23rd Edition 9222-A	***	***	 ***

*These parameters are not in the scopes of NABL accreditation.
The results relate only to the item(s) tested.
This Test Report shall not be reproduced except in full, without the permission of State Laboratory, PHED. Manipur. The reserved part of sample(s) shall be retained for 30 days from the date of Completion of Test.

Prepared by - Th. Joychandra Singh

Signature: Designation Biologist

Authorized signatory:
Name:- S. Debenkanta Singh
Designation:- Chief Chemist
State Laboratory Lamphelpat, PHED Manipur

WATER TEST REPORT FOR IMPHAL RIVER AT MAHABALLI

STATE LABORATORY, PHED, GOVT. OF MANIPUR

FF-13 SL/PHED, Manipur Page No. 1/1

Lamphelpat - 7950				
Email: slabphedma	ni@gmail.com	TEST REPORT		THE PERSON NAMED IN COLUMN TO PERSON NAMED I
Name & Address o	f Customer:	Report No. SL/PHED/TC7688190000	00284P	S San Lot Harman St. Page
AE-III W/S		Date of Report:- 17-01-2019		
PROJECT CONS	TRUCTION	Sample ID 13/01 & 14/01.		(\$ (\$ (\$ (\$ (\$ (\$ (\$ (\$ (\$ (\$ (\$ (\$ (\$ (
DIVISION		Date of Receipt of Sample:- 14-01-201	9	WITTH .
P.H.E.D., Manipur	r.	Date of Performance: -16-01-2019		
		Ref. No. AE-III/WSPCD/PHE/LAB-T	EST/2018-19/12	Certificate No. TC-7688
		Date :- 14-01-2019		
1	Description of	Sample (As declared by customer)	Water	-
2	Sample Mark (if any, given by the customer)	NA	
3	Date of Sampli	ing by the Customer	14-01-2019	
4	Source & Place	e of Sampling	1. Moirangkhom (N	Near Mahaballi) Raw Water & 2. Treated Water
5	Environmental	conditions during sampling	NA	The second secon
6		& Procedures used	NA	
7	Quantity of Wa	ater	I Liter each.	
W	e hereby certify t	that the following sample submitted to the		vzed with the following results

Analysis Results (As per IS 10500:2012) Physico-Chemical Analysis

SI. No.	Characteristic	Accepta	Permissible Limit	Method of Test		Results
110,		Limit	Limit		1	2
1	Turbidity in N.T.U	1	5	APHA 23rd Edition 2130 B	40.00	1.00
2	pH value at 25°C	6.5-8.5	No Relaxation	APHA 23rd Edition 4500-H ⁺ B	5.10	7.28
3	Total Alkalinity in mg/l as CaCO3	200	600	APHA 23rd Edition 2320 B	50.00	46.00
4	Total Hardness in mg/l as CaCO3	200	600	APHA 23rd Edition 2340 C	96.00	75.00
5	Iron (as Fe) in mg/l	0.3	1.0	APHA 23rd Edition 3500-Fe B	0.30	0.05
6	Chloride (as Cl) in mg/l	250	1000	APHA 23rd Edition 4500-Cl B	10.00	8.00
7	Total Dissolved Solids in mg/l	500	2000	APHA 23rd Edition 2540 C	100.00	107.00
8	Sulphate (as SO4) in mg/l	200	400	APHA 23rd Edition 4500-SO ₄ 2- E	20.00	40.00
9	Calcium (as Ca) in mg/l	75	200	APHA 23rd Edition 3500 - Ca B	19.20	18.00
10	Magnesium (as Mg) in mg/l	30	100	APHA 23rd Edition 3500 Mg B	11.66	7.29
11	Electrical Conductivity in µmho/l	4	*	APHA 23rd Edition 2510 B	155.00	165.00
12	Fluoride in mg/l as F	1.0	1.5	APHA 23rd Edition 4500-F D	0.70	0.70

The results relate only to the item(s) tested.

This Test Report shall not be reproduced except in full, without the permission of State Laboratory, PHED, Manipur .The reserved part of sample(s) shall be retained for 30days from the date of Completion of Test.

Prepared by:- Th. Joychandra Singh

Signature: Designation Biologist

Authorized signatory: Name:- S. Debenkanta Singh Designation:- Chief Chemist State Laboratory Lamphelpat, PHED Manipur.

PRE-BID MEETING ATTANDACE SHEET

Pre-Bid Meeting: 10/01/2020

Name of Work: Water Supply Project for Manipur State (SH: Integrated Water Supply Project for Imphal Planning Phase-III,

Package: IWS P-I (W).

No.: CE/PHE/3-94/NDB(W)/P-I/2019/2740 dated 26/12/2019

Place: Office of the Chief Engineer, PHED, GoM.

Time: 11:00 a.m.

SI. No.	Name of Company/Firm / Contractor	Signature	Remarks
1	ELECTROSTE **		
2	WPIL Limited Mr. Debraj Ray Mr. Arunava Chetlegee	alde	9007019204/98317224 d. roye upil. Ld. in a chatteyne wpil. co. in
3	MK EAST INDIA UDHYDG Mr. Ashwani Ko. Mr. Abhulul	fourteel.	9471103090/9999926
4	MS Keyslone infia P to Ram Ashers & Ram	Law	9453737310/97053 PRATAP@ KEYSTONEINFRA-
5	Mr. PRASENSIT NATH	Prosenjehnath	9836269607 prasenjila Spul. co. in
6	ECO PROTECTION ENGINEERY AVE LTD, CHENNAI, MR. S.DHINBEH	学子	764204036), 966721326 Projects@ecopotection.in
7			
8			
9			
10			